Robust Data Hiding In Video Using Forbidden Zone and Selective Embedding

Yogita P.Shewale, Saurav S.Yewale, Shankar G.Patil, Hemant Jadhav

Abstract— In the recent years, there are lots of systems are introduce. The peoples invented a large thing to protect the data and there are lots of hiding techniques are to be invented for security purpose. But that techniques can be hack by unauthorized users is drawback in existing systems so that propose the new system i.e. Data hiding behind the video using forbidden zone and selective embedding. This system makes use of correction ability of duplication store codes and advantage of forbidden zone data hiding is used. This system is tested by all types of videos that type of video which help to data hiding likewise avi , 3gp , mp4 etc.

In this research the encryption and decryption technique is used to provide the security key. Without that key no one can see the original data. This technique is used to protect the database from unauthorized and the destructive forces .It has large erasure capability of data hiding.

Index Terms— Data Hiding, Forbidden Zone, Quantization Index Modulation [QIM], Repeat Accumulate Codes [RA], Selective embedding

I. INTRODUCTION

In today's world the security of superficial data is one of the most serious concerns for groups and their clients. This, joint with developing monitoring compressions, is making companies to care for the integrity, confidentiality and safety of critical information. As a result Digital Watermarking is evolving as the foundation for innovativeness data security and compliance, and quickly suitable the foundation of security best practice. Digital Watermarking, once seen as a focused, obscure correction of data security, is lastly coming of age .No one would dispute that Digital.

Watermarking and encryption are new expertise. It was correct times ago and it is quiet true today encryption is the most consistent way to protected data. National security agencies and major economic foundations have long secure their sensitive data using Digital Watermarking & encryption.

Manuscript received January 19, 2015

Yogita P. Shewale, Computer Department, SCSCOE, Savitribai PhulePune University, Nasik India,

- Saurav S.Yewale, , Computer Department, SCSCOE, Savitribai PhulePune University, Nasik India,
- Shankar G.Patil, , Computer Department, SCSCOE, Savitribai PhulePune University, Nasik India,

Hemant Jadhav, Computer Department, SCSCOE, Savitribai Phule Pune University, Nasik, India,

Nowadays the use of encryption is developing quickly, being arranged in a much broader set of industry zones and across an increasing range of applications and platforms. Set purely, Digital Watermarking and encryption have become one of the newest tools in the IT safety industry the contest now is to guarantee that IT groups are prepared to handle this modification and are laying the preliminaries today to fulfill their future need. So that the new technology are used to protect the data i.e. watermarking & encryption, decryption. The Forbidden Zone and the Embedding .The Forbidden Zone is used to Alteration is allow while data hiding. Selective Surrounding is utilized in the planned method to define host signal samples suitable for data hiding. It also used for temporal Synchronization for frame drop and insert attack. The compression, H.264, frame rate conversions and other hiding methods used.

II. PROBLEM DEFINITION

To hide the data using Forbidden Zone Data Hiding and Careful Surrounding by Using Encoding and Decoding by Digital Watermarking.

ENCODDING: It provide encryption key,

DECODDING: It provides decryption key,

DIGITAL WATERMARKING: Hide the data making copyright of original data

A. EXISTING SYSTEM:

we have to studied that the In superior field, the hiding development such as minimum significant bit(LSB) additional, is done in superior field, while transform domain methods; hide data in a new domain such as wavelet domain. Minimum significant bit (LSB) is the modest form of Steganography. LSB is based on injecting data in the smallest significant bit of pixels, which information to a minor change on the cover image that is not visible to human eye. Since this method can be easily split, it is weaker to attacks. LSB system has intense affects on the arithmetical information of image like histogram. Defenders could be alert of a hidden communication by just testing the Histogram of an image. A good solution to reject this defect was LSB identical.

LSB Identical was a great step onward in Steganography methods and many others get designs from it.

Drawbacks Of Existing System

The method given in Existing system is easily cracked. The size of stored data is small.

B. PROPOSED SYSTEM:

In above existing system the steganography data hiding technique used but in this technique the no guaranteed that the data will not cracked is that the proposed system used. We put forward a block based adaptive video data hiding method that combines FZDH, which is shown to be superior to QIM & competitive with DC-QIM, and erasure handling through RA Codes. We utilize selective embedding to determine which host signal coefficient will be used in data hiding. We employ block selection (entropy choice structure) and constant choice (selectively surrounding in coefficient structure together. The de synchronization due to block selection is controlled via RA Codes. The de-synchronization due to coefficient selection is handled by using multidimensional form of Forbi.Zone Data Hiding in varying measurements. In the frames are processed independently. It is observed that intra and inter frames do not yield significant differences. Thus, in order to overcome local rushes of mistake, we apply 3-D inter leaving which does not utilize selective embedding, but uses the whole LL sub band of separate wavelet transform. Furthermore we equip the method with frame synchronization symbols in order to handle frame drop, insert, or repeat attacks. Hence, it can be stated the original contribution of this paper is to devise a complete video data hiding method that is resistant to de-synchronization due to selective embedding and strong to sequential attacks, while making use of the authority of FZDH.

C. System Architecture:

A system design or systems planning is the abstract model that defines The structure, activities, and more visions of a system. An architecture explanation is a formal explanation and representation of a system, organized in a way that supports reasoning about the structures of the system. A system architecture of "Hiding Text in video using FZDH and selective Embedding Process i.e. encode and Extracting Process i.e. Decode can comprise system components, the externally observable properties of those modules, the relationships between them. The main focus of the proposed system architecture is to achieve provide better security for the sharing of data. The proposed system architecture is shown in below figure.

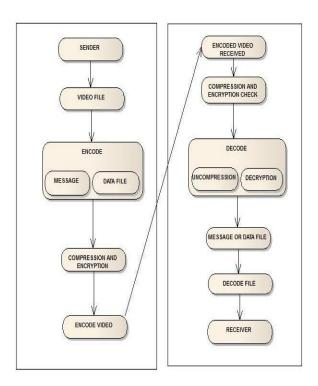


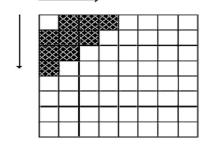
Figure 1.3: System Architecture Block Diagram Architeure of system consist with following contains:

III. FRAMEWORK

In the first step, frame selection is completed and the a selection of frames are managed block-wise. For each block, only a first bit is hidden. After obtaining 88 DCT of the block, energy check is performed on the coefficients that are predefined in a mask. Selected proficient of variable length are used to hide data bit m. m is a supporter of message bits or frame synchronization markers. Message sequence of each group is obtained by using RA encryptions for T consecutive frames. Each block is assigned to one of these groups at the start. After the inverse convert host frame is obtained. Decoder is the dual of the embedded, with the exception that frame selection is not performed. Marked frames are detected by using frame synchronization markers. Decoder employs the same system parameters and concludes the marked signal values that will be fed to data insertion step. Not-selected blocks are handled as erasures. Erasures and decoded message data possibilities (om) are passed to RA decoder for sequential frames as a entire and then the secret data is decrypted.

A. SELECTIVE EMBEDDING:

Host signal models, which will be used in data hiding, are single-minded adaptively. The selection is performed at four stages: border variation, frequency band willpower, block selection, and coefficient selection. Of data. The proposed system architecture is shown in below figure



B. FRAME SELECTION:

A number of numbers of blocks in the whole frame is calculated. If the percentage of selected blocks to all blocks is above a certain value (T0) the frame is handled. Otherwise, this frame is avoided.

C. FREQUENCY BAND:

Only certain DCT constants are operated. Middle frequency band of DCT constants.

D. BLOCK SELECTION:

Energy of the constants in the mask is added. If the vitality of the block is overhead a assured value (T1) then the block is managed. Otherwise, it is avoided.

E. COEFFICIENTS SELECTION:

Energy of each constant is compared to another beginning T2. If the energy is above T2, then it is used during data inserting together with other selected constants the same block.

F. BLOCK PARTITIONING:

Two split data sets are inserted; message bits (m1) and frame synchronization markers (m2). The block locations of m2 are resolute randomly depending on a random key. The rest of the blocks are kept for m1. The same splitting is used for all frames. m2 is inserted frame by frame. Continuously the other hand, m1 is single to T sequential frames. Both of them are found as the outcomes of the RA encoder.

G. ERASURE HANDLING:

Due to adaptive block collection, de-synchronization occurs between embedded and translator. As a result of attacks or even embedding operation decoder may not perfectly determine the selected blocks at the embedded. In order to overcome this problem, mistake modification codes strong to erasures, such as RA codes are used in video data hiding in previous hard work. RA code is a low complication turbo-like code. It is collected of repetition code, interleave, and a convolutional encoder. The source bits (u) are repetitive R times and accidentally permuted dependent on a key. The interleaved sequence is passed through a convolutional encoder with a transfer function 1/(1 + D), where D represents a _rst-order stay. In efficient RA code, input is 16 placed at the start of the output as shown in Fig. 6. In this paper, we apply logical RA codes to find m1 as u1+v1 and m2 as u2+v2. Here, u1 denotes the encrypted message bits and u2 is the encrypted frame management marker bits. RA code is decrypted using sum-invention algorithm. We apply the message passing algorithm given in.

IV. FRAME SYNCHRONIZATION MARKERS

Each frame within a group of T sequential frames is allocated a native frame index starting from 0 to T 1. These markers are used to determine the frame drops, inserts and duplications, as well as the termination of the assembly of frames at which point all essential message bits are available for RA translator. Frame indices are represented by K2 bits. After RA encoder RK2 bits are obtained. Therefore, we can detect the valid frames with higher probability. Using the sequential frame index information, the

Robustness increases. Furthermore, RA code spreads the output code words of the nearby frame directories; hence, errors are less likely to ensue when decoding adjacent frame indices. Once one reserves RK2 blocks for frame markers, T (N RK2) blocks remain for message bits. Then, the actual number of message bits (K1) becomes equal to [T (N RK2)/R], where [.] denotes floor operation. The remaining blocks at the end of last frame are left untouched.

A. SOFT DECODING:

At the translator, a data arrangement of length RK1 is saved for channel observation probability values, om. The structure is initialized with erasures (om = 0.5 = 0 and m = 1). At respectively frame, frame synchronization codes are decrypted first. Message decrypting is performed once the end of the group of frames is noticed.

B. System Working:

There are two Modules are used in this project: Encryption Module Decryption Module

C. ENCRYPTION MODULE

In Encryption segment, it contains of Key file part and video and data or data file, the video can be browse using browse control, Before the user can style the data or else can upload the data also though the look control, when it is clicked the open file dialog box is opened and where the user can select the secret note. The frames are selected for given message or file, where key file can be specified with the password as a different security in it. Then the user can clicked on Encrypt video button. Then the data file or message is hidden in video using Forbidden Zone Data Hiding Technique.

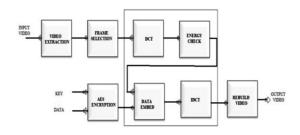


Figure 4.3: Encryption Module

V. DECRYPTION MODULE

This module is the reverse as such as Encryption segment .The video used in Encryption can be browse using browse control, where the Key file should be also Definite similar as that of encryption portion. Then the user can clicked on decryption control, then the secreted message is presented in the text zone definite in the application or else it is take out to the place where the user specified it

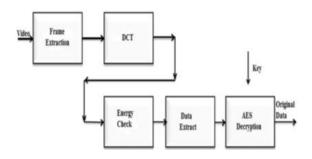


figure4: Decryption Module

VI. CONCLUSION

Many Software industries invent Large hiding techniques they examine that not author techniques give the 100% security result so that in above system we conclude that to generalize the process with video information hiding structure that makes use of erasure modification ability of RA codes and superiority of Forbi.Zone Data Hiding. The method is also robust to frame manipulation attacks via frame synchronization markers. The System can be used to the outcomes specify that the framework can be utilized in video data hiding applications.

ACKNOWLEDGMENT

The author wish to thanks the SCSCOE Institute of Engineering Rahuri Factory ,HOD Computer department, guide and parents for supporting and motivating for this work because without their blessings this was not possible.

References

[1] Ersin Esen, A. Aydin Alatan,\Robust Video Data Hiding Using Forbidden Zone Data Hiding And Selective Embedding ",IEEE ,VOL. 21, NO. 8, AUGUST 2011 [2] K.Mohan, S.E.Neelakandan \Secured Robust Video Data Hiding Using Symmetric Encryption Algorithms ", IJIRE ,VOL.6,DECEMBER 2012

[3] R. Ravi Kumar V., Kesav Kumar \Selective Embedding and Forbidden Zone Data Hiding for Strong Video Data Thrashing ",IJETT ,VOL. 4,SEPTEMBER 2013

[4] Mr.Sudheer Adepu, Mr.P. Ashok , Dr.C.V.Guru Rao \A Security Mechanism for Video Data hiding ", IJCTT, VOL.4, August 2013

[5] Resoju Omprakash and D. Jyothi \Block Based Adaptive Videodata Hiding Technique", IJMSTH, 2012

[6] Mr. Mritha Ramalingam \Stego Machine Video Steganography using Modified LSB Algorithm ", World Academy of Science, Engineering and Technology,2011

[7] W. Bender D. Gruhl, N. Morimoto, A. Lu, \Techniques for data hiding ", IBM SYSTEMS JOURNAL, VOL.35, NOS 3 and 4, 1996 43